# Introduction to the DS-160

American Consulate General, Mumbai January 2010 •DS-160 is an online nonimmigrant visa (NIV) form.

•Replaces the following forms:

- •DS-156 NIV Visa Application
- •DS-157 Supplemental NIV Application

•DS-158 Contact Information and Work History for NIV Applicant



## All appointments starting February 1st will require a completed DS-160.

# The form will be available starting January 19th.

## Key Changes

#### <u>Currently</u>

- VFS website for form submission/scheduling
- Up to three paper forms
  - > DS-156, 157, and 158
- Print both forms and confirmation pages
- Individual applications

## As of February 1

- Use VFS website for scheduling only
- One electronic form
   > DS-160
- Print only the confirmation page
- Applicant uploads photo



## It is important to fully and correctly complete the DS-160:

- Incomplete or incorrect forms will not be accepted.
- Applicants will not be able to interview until a correct form has been re-submitted.

You must identify yourself if you are completing the form on an someone else's behalf.

• We have the ability to identify the source of any submitted application.

- 1. Have an electronic photo of applicant.
- 2. Fill out the DS-160 application online.
- 3. Pay the visa application fees at HDFC bank.
- 4. Schedule the appointment through VFS.

- The photograph to be digitized must be at minimum 2 inches by 2 inches, plain background.
- The scanner resolution should be set to a minimum of 300 dots per inch or 300 pixels per inch.
- The digital photograph should be saved as a highquality (low-compression) JPEG image file.
- More technical requirements can be found at: <u>http://travel.state.gov/visa/guide/guide\_3877.html</u>

- Log onto <u>https://ceac.state.gov/genniv/</u> for the application. This link will be located on the consulate's website and VFS's website.
- Complete the DS-160 form following the instructions.
- Upload the photo when instructed.
- Print the completed application form's confirmation page with a barcode.

All fees must still be paid at one of the designated branches of HDFC Bank.

All appointments must still be made via the VFS website. The VFS website layout will change on January 19, 2010.

Cancelled appointments/no show processes do not change.



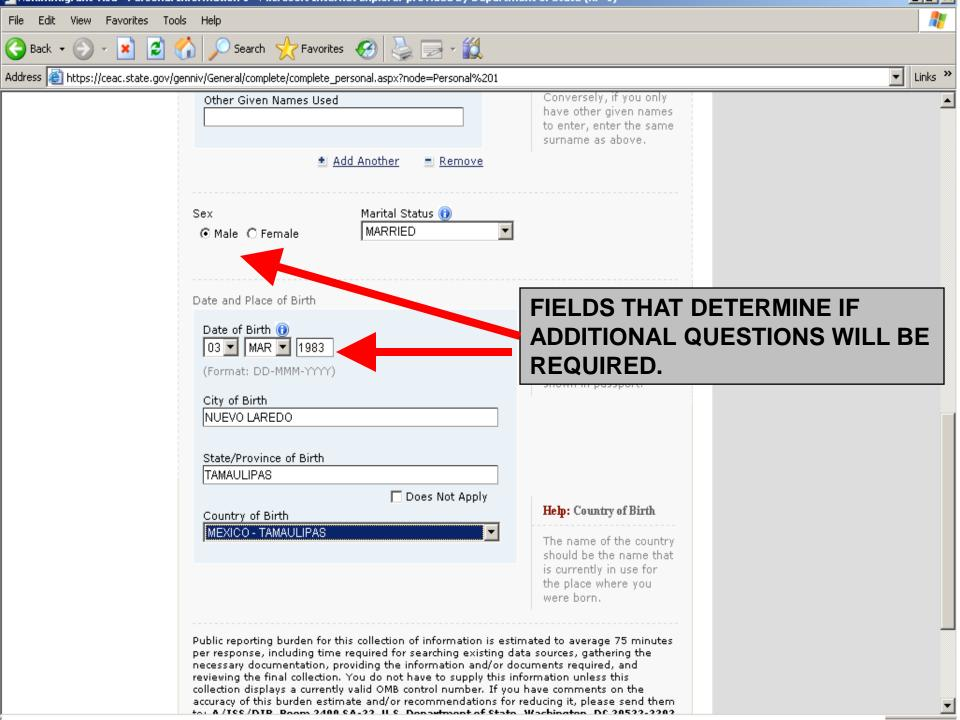
## The DS-160

🖉 Nonimmigrant Visa - Getting	) Started - Microsoft Internet Explorer provided by	/ Departm ent of State (XP-1)	
File Edit View Favorites	Tools Help		
🕞 Back 🗕 🕥 – 💌 💈	🏠 🔎 Search 🦙 Favorites 🧔 چ 🛽	🚽 - 🔣	
Address 🙆 https://ceac.state.go	v/genniv/General/complete/complete_gettingstarted.aspx?		▼ Links ≫
Family Work / Education /	at the bottom of the last page you have com	neted for any reason, citck the save button npleted and follow the instructions to save the o the Consular Electronic Application Center, putton to upload the previously saved data.	
Training Security and	Please have your passport, previous visa inf documents relevant to your intended travel your reference before you start the applicat	to the United States ready and available for	
Background E-Visa	Further instructions on how to complete the page.	application are found on the <u>Instructions</u>	
Student/Exchange Visa	Begin/Resume Application Process	IF THE CHOSEN SELECTION IS	
Crew Visa	Step 1) Select the location where you will be	WRONG, THE INFORMATION IN T	'HE
Temporary Work Visa		DS-160 WILL BE SENT TO A	
V-Visa	- SELECTIONE -	DIFFERENT DATABASE.	
Help: Navigation Buttons	DUBLIN, IRELAND HONG KONG MONTREAL, CANADA	וחג:	
Click on the buttons above to access previously entered data.	MATAMOROS, MEXICO MONTERREY, MEXICO	ine application: v Application	
	Option B - Upload a Previously Saved Application	THIS IS WHERE YOU	UPLOAD
	Click the button below to continue com to start a new one using previously say	APPLICATIONS.	
	oproad a Frem	ious Application	
			<b>•</b>
•			

🚈 Consular Electronic Applicat	ion Center - Import File - Microsoft Internet Explorer provided by Department of State (XP-1)	×
File Edit View Favorites	Tools Help	2
🌀 Back 🔹 🕥 🖌 🗾 💈	🏠 🔎 Search 🦙 Favorites 🤣 🍓 🔜 - 🛍	
Address 🙆 https://ceac.state.go		Links »
Getting Started	Upload a Previous Application	<u>م</u>
Personal	Import failed! Surname and/or Year of Birth do not match.	
Address and Phone	Importance, service and/or rear or birdrab incenteen.	
Passport		
Travel	Click 'Browse' and select the previously saved application file you wish to upload. Next, answer the security questions to validate that the correct file <u>has been selected</u>	
Travel Companions	then click 'Upload Data'. Finally, click on the 'Next' button at the b	IMPORTANT TO
Previous U.S. Travel	page unu me last completed page has been reached and continue m	APPLICATION
U.S. Contact		S BEING FILLED
Family		
	Previously Saved Application File	
Work / Education / Training	File Path:	
Security and	C:\DOCUMENTS AND SETTINGS\SANCHEZD4\DESKTOP\CEACAA000 Browse	
Background		
E-Visa		THE FILE IS SAVED TO
Student/Exchange Visa		COMPUTER, YOU CAN
Crew Visa		IT OR UPLOAD IT TO
Temporary Work Visa		ETE THE APPLICATION
	Cancel	ATER DATE.
FILE SAVE AS		X
EXTENSION;		
	<b>SIDE OF INE</b> rnet sites should not be construed as an endorsement of	
DS-160 ONLIN	NE SYSTEM. Disclaimers 🖓 Paperwork Reduction Act 🖗	

mmigrant ¥isa - Perso	onal Information 1 - Microsoft Internet Explorer provided by Departmen	it of State (XP-1)	_ 0
dit View Favorites	Tools Help		4
ck 🕶 💮 🗸 🔀 🏅	🕴 🏠 🔎 Search 🦙 Favorites 🛛 🚱 🍃 - 🎇		
	gov/genniv/General/complete/complete_personal.aspx?node=Personal%201		▼ Links
ing Started	Personal Information 1	TROL NUMBER: 1405-0182 FORM NUMBER: DS-160 RATION DATE: 07/31/2011 ATED BURDEN: 75 MIN	
sonal 1 sonal 2	NOTE: Data on this page must match the information as it is wr	itten in your passport.	
ress and Phone			
sport	Surnames	Help: Surnames	
rel	(e.g., FERNANDEZ GARCIA)	Enter all surnames as listed in your passport.	
rel Companions	Microsoft Internet Explorer	listed in your passport.	X
Contact ily k / Education /	[Fri Feb 6 14:41:16 CST 2009] There has been no activity for the time out in 5 minutes. Click OK to continue.	15 minutes. As a security measure, your ses	sion will
ning	Full Name in Native Alphabet	name, please enter 'FNU' in Given Names.	
urity and sground	Does Not Apply		
Navigation Buttons			
n the buttons above ess previously I data.	<ul> <li>Q: Have you ever used other names (i.e., maiden, religious, professional, alias, etc.)?</li> <li>A: Ores ONo</li> </ul>	Help: Other Names Other names used include your maiden name, religious name, professional name, or any other names which are known by or have been known by in the past.	

Monimmigrant Visa - Personal Information 1 - Microsoft Internet Ex	plorer provided by Department of State (XP-1)	_8
File Edit View Favorites Tools Help		
🔇 Back 🔹 🕥 🖌 😰 🐔 🔎 Search 🤺 Favorites 🍕	3 🗟 🖃 - 🛍	
Address 🙆 https://ceac.state.gov/genniv/General/complete/complete_persona	al.aspx?node=Personal%201	▼ Links <sup>•</sup>
✓ Getting Started Personal Information Personal ▶ Personal 1	OMB CONTROL NUMBER:       1405-0182         FORM NUMBER:       DS-160         EXPIRATION DATE:       07/31/2011         ESTIMATED BURDEN:       75 MIN	
	atch the information as it is written in your passport.	
Passport Surnames	Help: Surnames	
Travel (e.g., FERNANDEZ GARCIA) Travel Companions	Enter all surnames as listed in your passport.	
Previous U.S. Travel	If only listed enter THE INFORMATION	
U.S. Contact. Given Names	Help:     PROVIDED IN THESE       Help:     FIELDS WILL BE	
Family (e.g., JUAN MIGUEL) Work /Education /	If your not inc PRINTED ON THE VIS	A.
Full Name in Native Alphabet Security and Background	FNU' in Given Names.	
Help: Navigation Buttons		
Click on the buttons above to access previously entered data. A: O Yes O No	ames (i.e., maiden, religious, Help: Other Names Other names used include your maiden name, religious name, professional name, or any other names which are known by or have been known by in the past.	

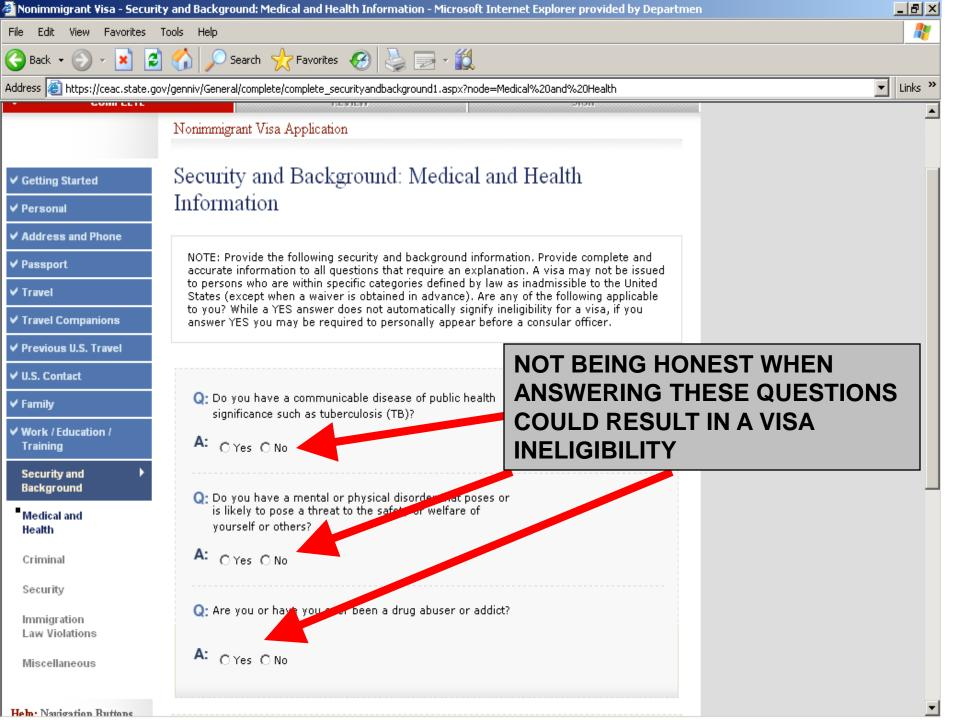


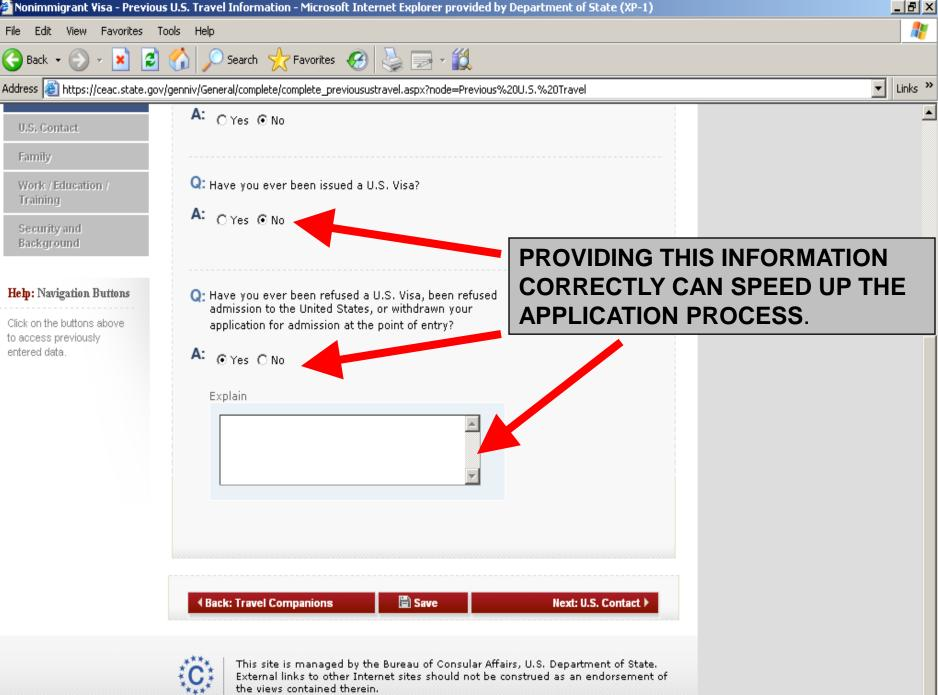
🚈 Nonimmigrant Visa - Present Work/	/Education/Training Information - Microsoft Internet Explorer provided by Department of State (	<u>_ 8 ×</u>
File Edit View Favorites Tools H	Help	<b>R</b>
🕞 Back 🝷 🕥 🖌 🗾 🛃 🏠	🔎 Search 🥂 Favorites 🚱 چ 🥽 - 🛍	
Address 🙋 https://ceac.state.gov/genniv,	v/General/complete/complete_workeducation1.aspx?node=Present	▼ Links ≫
Present	MADERO 8956	<b>_</b>
Previous		
Additional	Street Address (Line 2) *Optional	
Security and		
Background	City	
	NUEVO LAREDO	
Help: Navigation Buttons	State/Province	
Click on the buttons above to access previously	TAMAULIPAS 🔲 Does Not Apply	
entered data.	Postal Zone/ZIP Code	
	Does Not Apply	
	Country	
	MEXICO	
	Monthly Salary in Local Currency (if employed)	ND
	Does Not Apply SPECIFIC JOB DUTIES SHOULD	
	Briefly describe your duties: BE STATED.	
		<b>_</b>
🥑 Done		
🛃 Start 🞯 🥭 📀 👋 🔟 6 Microsol	oft Offi 🔻 🕎 NIV 👘 Nonimmigrant 🤌 Visa Information 🌁 Document 1 - Micr 🖓 Hernandez, Viridia 🤘	🔊 🖓 🖓 🖓

🚰 Nonimmigrant Visa - Previou	us Work/Education/Training Information - Microsoft Internet Explorer provided by Department of State	<u>_ 8 ×</u>
File Edit View Favorites T	Tools Help	A
🚱 Back 🝷 🕥 👻 🛃	🔪 🏠 🔎 Search 🤶 Favorites 🥝 😓 🖂 -	
Address 🙆 https://ceac.state.gov	ov/genniv/General/complete/complete_workeducation2.aspx?node=Previous	▼ Links ≫
✓ Passport	NUTE: Provide your employment information for the last five years, if applicable.	<b>_</b>
✓ Travel		
✓ Travel Companions	Q: Were you previously employed?	
✓ Previous U.S. Travel	A: O Yes O No	
✓ U.S. Contact		
✓ Family	Q: Have you attended any educational institutions out. than	
Work / Education / 🕨 🕨	elementary schools?  A: • Yes O No  EYAMDLE MILEDE INIEC	
Present		
Previous	institutions you have attended, not including elementary	
Additional	schools.	
Security and Background	Name of Institution	
Help: Navigation Buttons	Street Address (Line 1)	
Click on the buttons above to access previously entered data.	Street Address (Line 2) *Optional	
entereu uata.	City	
	State/Province	
	Postal Zone/ZIP Code	

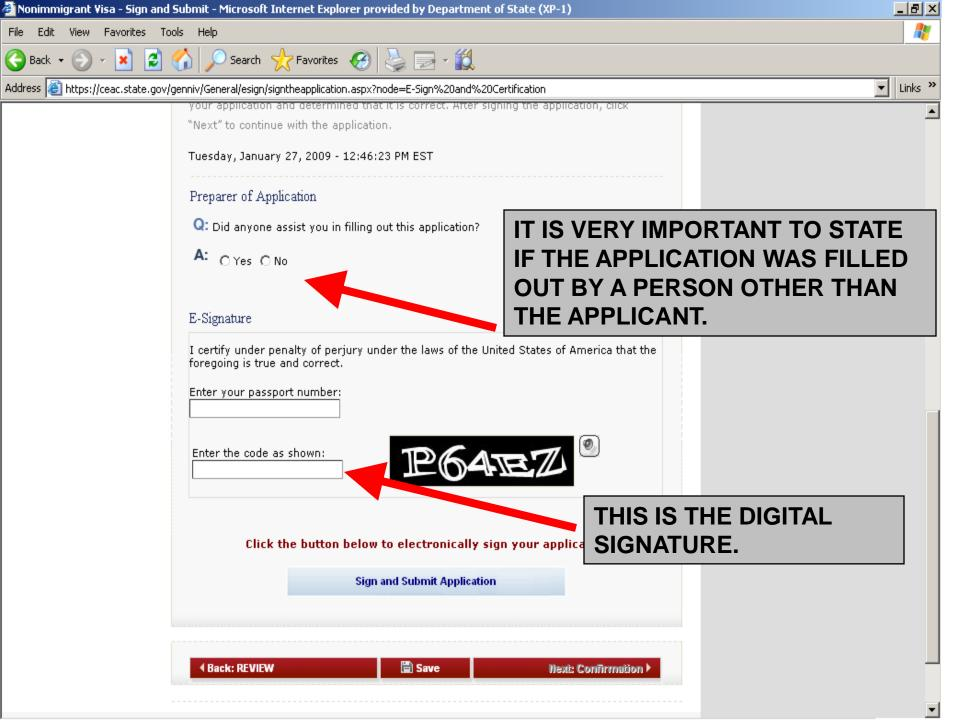
🚰 Nonimmigrant Visa - Address and Phone Information - Microsoft Internet Explorer provided by Department of State (XP-1)	_ 8 ×
File Edit View Favorites Tools Help	- <u>R</u>
🌀 Back 🔹 🕥 🖌 😰 🚮 🔎 Search 🤺 Favorites 🤣 چ 🛁 🗸 🎇	
Address 🔊 https://ceac.state.gov/genniv/General/complete/complete_contact.aspx?node=Address%20and%20Phone	Links »
A: OYes ONo	<u> </u>
Phone Home Phone Number IT IS VERY HELPFUL FOR APPLICANTS TO SPECIFY AS	
Work Phone Number Does Not Apply MANY CONTACT PHONE NUMBERS AS POSSIBLE.	
Work Fax Number	
Mobile/Cell Phone Number	
Email Address Email Address (e.g., emailaddress@example.com)	
✓ Back: Personal Save Next: Passport ▶	
This site is managed by the Bureau of Consular Affairs, U.S. Department of State. External links to other Internet sites should not be construed as an endorsement of the views contained therein.	

Copyright Information 앱 Disclaimers 데 Paperwork Reduction Act 대





Copyright Information 🗗 Disclaimers 🗗 Paperwork Reduction Act 🗗



## The CEAC Barcode

Nonimmigrant Visa Application

#### Confirmation

**YOU MUST PRINT** this confirmation page. The barcode **MUST** be clear and legible on the printed page. You may also print the entire application for your records. If you do not have access to a printer at this time, select the option to email your confirmation page to an email address.

YOU MUST SUBMIT this confirmation page and the following document(s) to the Consular post indicated below: Passport. You may also submit any additional documents you feel will support your case. DO NOT send the entire application.

If you have further questions, please go to http://travel.state.gov.

This confirms the submission of the Nonimmigrant visa application for:



 Name Provided:
 TEST, TEST

 Nationality:
 BRAZIL

 Passport Number:
 TEST

 Completed On:
 20 February 2008

 Confirmation No:
 AA000000J1

Location Selected:

US EMBASSY - SEOUL 333 TEST DR SEOUL, S. KOREA



THIS IS THE CEAC BARCODE THAT YOU WILL USE TOGETHER WITH THE HDFC BARCODE TO MAKE THE APPOINTMENT ON THE VFS WEBSITE.

Print Confirmation

Print Application

Email Confirmation

Page 22

## **New Family Option**

- If the applicant is traveling with dependents, you may use the Family Option after submission of the first application.
- This saves data entry on subsequent applications.

U.S. DEPARTMEN CONSULAR ELECTRONIC A	NT OF STATE	Select Tooltip Language English
Nonimmigrant Visa Application		
Thank You		
Your application has been electronically instructions on completing your applica		on page for additional information and
Back to Confirmation	Create a Family Application	Start Another Application



The applicant brings to the interview:

- Passport,
- VFS appointment letter, and
- Other supporting documents per visa category.

- •Save to your desktop while you are completing the form.
- •Only use "do not know" or "does not apply", if true. Use explanation fields as appropriate.
- •Be honest; ask applicant more questions if needed.
  - •Incomplete/inaccurate information may lead to visa ineligibilities.
- •Ensure photo meets quality standards.
- •Confirmation page should have a clearly printed bar code.
- •After form submission, email the confirmation page to yourself in case the hard copy is lost.



- The DS-160 is required for all appointments starting February 1, 2010.
- DS-160 information on the Consulate's and VFS's websites.
- Continue to use VFS to schedule appointments.
- Continue to pay fees at HDFC.
- Frequently Asked Questions are located at:

http://travel.state.gov/visa/frvi/forms/forms\_4401.html